

INTERNATIONAL JOURNAL OF RESEARCH IN MEDICAL SCIENCES & TECHNOLOGY

e-ISSN:2455-5134; p-ISSN: 2455-9059

Employability of Machine Learning Technologies in Early and Effective Detection of Medical Conditions

> Kanishka Kashyap Vandana International Sr. Sec. School, New Delhi

Paper Received: 29th May 2022; Paper Accepted: 21st June 2022; Paper Published: 29th June 2022

DOI: http://doi.org/10.37648/ijrmst.v13i01.016

How to cite the article:

Kanishka Kashyap, Employability of Machine Learning Technologies in Early and Effective Detection of Medical Conditions, IJRMST, January-June 2022, Vol 13, 164-174, DOI: http://doi.org/10.37648/ijrmst.v13i01.016



164

ABSTRACT

With uncountable benefits and applications of Machine Learning in different fields and domains, the most impactful ones are in the medical industry. This study investigates how machine learning algorithms are improving the precision and efficacy of healthcare procedures by transforming medical diagnosis.

The paper includes a basic introduction to machine learning along with its broad implications. Further, medical diagnosis is explored acknowledging the difficulties faced in the medical industry and how those can be tackled with machine learning.

The research explores how various machine learning techniques like supervised and unsupervised learning and reinforcement learning can be used in medical diagnosis. While supervised learning helps in the classification of illnesses based on patient data, unsupervised learning identifies patterns in large medical datasets.

The study focuses on the application of machine learning in image identification in X-Rays and MRI Scans by employing Convolutional Neural Networks(CNNs). This helps in early-stage disease detection. The predictive model of machine learning enables personalized treatment plans thus making development insights and results more reliable and accurate.

The study also sinks into the complexities of diagnosing rare diseases and the possibilities of using machine learning for a precise evaluation of data for proper diagnosis.

The research paper also discusses the debatable realms of machine learning like transparency, bias reduction, etc. for a safer patient journey. The study has included case studies of true instances of machine learning enhancing medical diagnosis.

In conclusion, the revolutionary impacts of machine learning in medical diagnosis are highlighted for a safer and more reliable healthcare practice which will lead to improved global health.

INTRODUCTION

Machine empowering learning. an technology gifted by artificial intelligence, has made significant moves in every domain. transforming industries and reshaping how people interact with technology. One of the most promising impacts of the technology is on the medical industry. This paper seeks to explore and enable the many ways in which machine learning algorithms are transforming medical diagnosis, pushing healthcare practice into the new frontiers of accuracy and efficiency.

Machine learning, at its core, is a new technique that allows computers to recognize patterns, make decisions, and improve performance as long as there is no explicit structure in it. It is difficult to learn to feed and analyze large amounts of data in the medical industry. Son the industry embraced this revolutionary technology to enhance its research capabilities The cornerstone of health, the medical diagnosis is based on the ability of experienced healthcare professionals to interpret symptoms, laboratory results, and medical images to accurately diagnose diseases and conditions. Machine Learning abilities are understandable, and efficient

as a valuable ally for healthcare professionals.

With the help of machine learning, doctors can analyze vast amounts of patient data and interpret it swiftly and more accurately. From medical images [1] such as X-rays, CT scans, and MRIs to patient records, genetic profiles, and real-time anatomy, machine learning can enable access and processing of these data functions to identify patterns and provide insightful support in the diagnosis. This will provide physicians with a precise and reliable tool for diagnosis. The future of healthcare is going to witness unfathomable help from machine learning, making not just diagnoses but treatments also impeccable. This paper intends to discuss future directions along with the applications of the technology in medical diagnosis. Being truthful and responsible the objective, the paper further to acknowledges the challenges and ethical considerations that accompany the integration of machine learning into clinical settings to ensure its responsible and accurate use. Through this comprehensive review, we aim to shed light on the transformative nature of machine learning in medical research and its potential to shape the future of healthcare brilliantly.

MACHINE LEARNING ALGORITHMS IN MEDICAL DIAGNOSIS:

- Supervised Learning: Supervised learning algorithms are commonly employed in medical diagnosis, where models are trained on labelled datasets to predict specific outcomes. Support Vector Machines (SVM), Random Forests, and Logistic Regression are popular algorithms used in disease classification tasks.
- 2. Unsupervised Learning: Unsupervised learning techniques are applied when labelled data is scarce or unavailable. Clustering algorithms like K-Means and Hierarchical Clustering can identify patterns within medical data, aiding in disease subtyping and identifying patient clusters.
- 3. **Deep** Learning: Deep learning models, particularly Convolutional Neural Networks (CNN) and Recurrent Neural Networks (RNN) have demonstrated remarkable success in medical image analysis and natural language processing tasks. These networks excel in extracting complex patterns and features from raw data, leading to improved accuracy in disease detection and diagnosis.

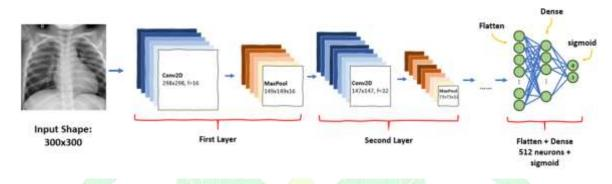
APPLICATIONS OF MACHINE LEARNING IN MEDICAL DIAGNOSIS

Disease Detection: Machine learning algorithms have shown exceptional capabilities in detecting diseases from various sources, such as medical images (e.g., X-rays, MRI scans), electronic health records, and wearable devices. These algorithms can identify subtle abnormalities in medical images and assist in the early detection of diseases, including cancer, cardiovascular disorders. and neurological conditions.

ML algorithms, especially CNNs based on deep learning have shown exceptional success in detecting cancer from medical images including skin cancer. MLpowered systems can also detect diabetic retinopathy, and Alzheimer's disease through brain scans. Predictive models search for cardiovascular risk factors, enabling early detection to prevent cardiovascular disease. ML algorithms have been used in electronic health records to predict the occurrence of sepsis, facilitating timely intervention. Furthermore, genomic analysis in ML allows the individualization of cancer therapies based on genetic information. These real-world examples demonstrate

the transformative impact of ML, enabling early detection, personalized care, and overall healthcare effectiveness.



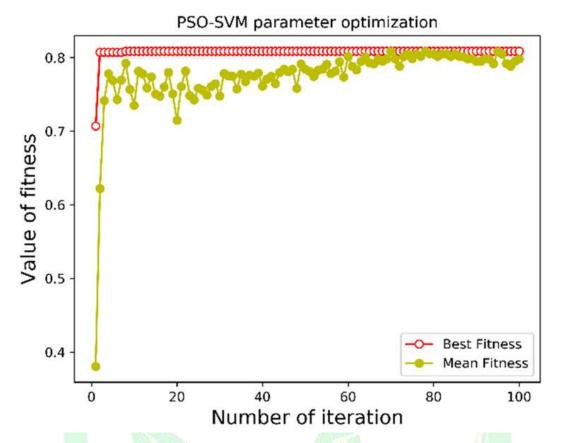


Pneumonia Detection using Convolutional Neural Network (CNN)

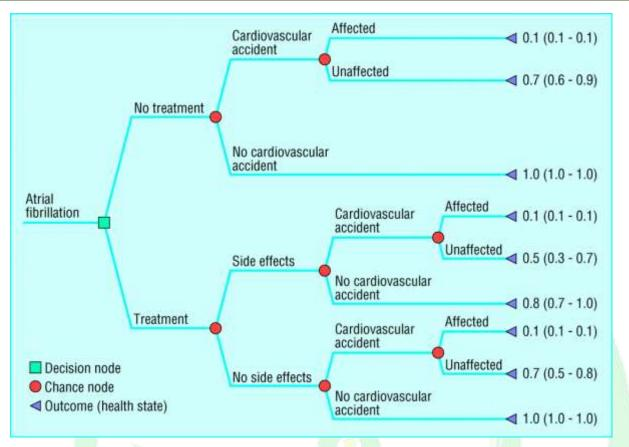
Disease Classification: Machine learning techniques are utilized to classify diseases based on their characteristics and symptoms. By analyzing patient data, these algorithms can differentiate between similar conditions, leading to improved accuracy in disease classification and diagnosis.

Machine learning relies on classification algorithms to correctly categorize patients, illnesses, and medical conditions based on a variety of attributes and data points. Here are a few well-known classification algorithms and their uses in various medical specialties, with an emphasis on their possible influence on bettering treatment plans and lowering false positives:

• Support Vector Machines (SVM): [3] Used in the analysis of medical imaging, such as tumour identification, to distinguish between healthy and sick tissues, assisting in the early diagnosis and treatment of disease.



- **Random Forest:** Used in genomics to categorize genetic data and forecast how well patients will respond to therapy. This enables tailored medicine and more effective interventions.
- **K-Nearest Neighbours (KNN):** Used in the diagnosis of heart disorders, in this algorithm the new data is compared with that of previous patients to find similarity. This helps in focused and more reliable treatment programs.
- Naive Bayes: Useful in Natural Language Processing (NLP) for the study of medical records, this text classification algorithm put patients in groups of particular symptoms or diseases as required and analyses for the particular disease with the same attributes.
- **Decision Trees:** Personalized care is made possible through decision trees, which are frequently used in medical diagnosis and treatment planning. They assist in selecting the best course of action depending on patient characteristics and other variables.



 Gradient Boosting: Used to forecast patients' results and the course of the disease, it is effective at locating high-risk patients and putting appropriate blueprints into place for swift treatment.

Prediction and Prognosis: Machine learning models can analyze patients' data to predict disease progression and patient outcomes. By using the patient's medical history, these models can anticipate potential complications, optimize treatment plans, and improve the patient's further treatment road. Predictive models estimate outcomes, illness development, and treatment reaction using patient data. Treatments are customized through personalized medicine based on the unique traits and genetic profiles of each patient. By using machine learning to predict drug responses, treatments can be more effective while also reducing side effects. By identifying high-risk individuals for preventive treatments, risk stratification lowers problems. Clinical decision support systems are powered by ML, enabling well-informed choices for individualized patient care. For example, individualized cancer treatments are guided by precision which employs machine oncology, learning to examine genomic data.[2]

Personalized

Treatment

Recommendations: Wouldn't it be awesome if your treatment was made especially for you? Well, machine learning can analyze your personal data and suggest treatments that suit your needs. It's like having a medical buddy who knows you really well! Machine learning helps in well-suited personalized curating а treatment plan also known as precision medicine by analyzing a patient's history and complications while keeping the individual variables in concern.

ETHICAL CONSIDERATIONS

Machine learning's application in medical diagnosis introduces several ethical concerns that must be addressed to ensure responsible and safe implementation. This section will delve into the following ethical implications and highlight potential mitigation strategies and regulatory frameworks:

Patient Privacy and Data Security: Machine learning relies on vast amounts of patient data, raising concerns about privacy breaches and unauthorized access.

Mitigation: Implement stringent data protection measures, including encryption, access controls, and anonymization of patient data.

Biases in Training Data: Biases in the training data can lead to algorithmic discrimination, disproportionately affecting certain patient groups.

Mitigation: Regularly audit training data for biases and ensure diverse and representative datasets to reduce algorithmic bias.

Transparency and Explainability: Machine learning models can be complex, making it challenging to understand their decision-making process, leading to a lack of transparency.

Mitigation: Develop explainable AI models to provide insights into the factors influencing diagnoses and treatment recommendations.

Informed Consent: Patients may not fully comprehend the implications of their data being used for machine learning applications.

Mitigation: Implement clear and accessible informed consent processes to ensure that patients are aware of how their data will be utilized.

Doctor-PatientRelationship:Overreliance on machine learning modelsmayunderminethedoctor-patient

relationship and lead to a loss of personalized care.

Mitigation: Emphasize that machine learning augments and does not replace clinical expertise, fostering trust between patients and healthcare providers.

Algorithmic Accuracy and Reliability: Inaccuracies in machine learning predictions can have severe consequences for patients' health and well-being.

Mitigation: Regularly validate and update machine learning models to improve accuracy and reliability in medical diagnosis.

Regulatory Frameworks: The absence of standardized regulations for machine learning in healthcare poses challenges for ensuring ethical practices.

Mitigation: Advocate for comprehensive regulatory frameworks that address privacy, bias, transparency, and accountability in machine learning applications.

By addressing these ethical considerations and adopting appropriate mitigation strategies, machine learning in medical diagnosis can be deployed responsibly, maintaining patient trust, and privacy, and ensuring equitable healthcare outcomes. Regulatory frameworks can further guide ethical practices, promoting the safe and beneficial integration of machine learning in healthcare.

FUTURE DIRECTIONS

The future of machine learning in medical diagnosis is exceptionally promising, with ongoing research and developments poised to revolutionize healthcare practices. Advancements in this field are expected to significantly enhance diagnostic accuracy, personalized treatment, and collaboration among healthcare institutions. This section will discuss the following future directions in machine learning for medical diagnosis:

Federated Learning:

Federated learning enables models to be trained across multiple institutions without sharing raw data. Addressing privacy concerns, federated learning allows healthcare organizations to collaborate while keeping patient data secure within their premises. It will promote large-scale data sharing and pooling of knowledge, leading to more robust and accurate machine-learning models for medical diagnosis.

Integration of Genomics Data:

Incorporating genomics data into machine learning models holds the potential for advancing precision medicine. Genetic information can aid in identifying disease risk factors, personalized treatment plans, and predicting treatment responses. Integrating genomics data with other patient-specific information can lead to more targeted and effective medical diagnoses and therapies.

Real-Time Monitoring from Wearable Devices:

Wearable devices offer continuous data streams, providing real-time health monitoring and patient feedback. Machine learning algorithms can process this data to identify early warning signs of diseases or anomalies, enabling proactive intervention [4]. Real-time monitoring allows for remote patient care and timely adjustments to treatment plans, improving patient outcomes.

Multimodal Data Fusion:

Combining data from various sources, such as medical images, electronic health records, and sensor data, can enhance diagnostic accuracy. Multimodal data fusion enables machine learning models to leverage complementary information, providing a comprehensive view of a patient's health. This approach can lead to more accurate and holistic diagnoses, supporting healthcare professionals in making well-informed decisions.

Advancements in Explainable AI:

As machine learning models become more complex, the need for explainability grows. Advancements in explainable AI will help provide transparent insights into how these models arrive at their conclusions. Improved interpretability ensures better trust, acceptance, and adoption of machine learning in medical diagnosis.

Impact on the Future of Healthcare:

The integration of machine learning in medical diagnosis is expected to transform healthcare delivery, improving patient care and outcomes. Faster and more accurate diagnoses can lead to early intervention, reducing disease progression and associated healthcare costs. Personalized treatment plans based on patient-specific data can optimize therapies, minimizing adverse effects and enhancing treatment efficacy.

In conclusion, the future of machine learning in medical diagnosis holds immense potential to reshape healthcare

practices positively. Advancements in federated learning, integration of genomics data, real-time monitoring from wearable multimodal devices. data fusion. explainable AI, and its overall impact on the future of healthcare are exciting prospects. As research and development in this field progress, we can anticipate a significant transformation in medical diagnosis, leading to improved patient care and better health outcomes. Embracing these future directions responsibly will be essential to unlock the full potential of machine learning in healthcare and ensuring its successful integration into clinical practice.

CONCLUSION

In conclusion, machine learning has become a game-changer in medical diagnosis, offering innovative solutions to enhance disease detection, classification, prediction, and personalized treatment recommendations. As these technologies continue to evolve, it is essential to address data quality, ethical considerations, and potential biases to ensure their successful integration into clinical practice. By leveraging the full potential of machine learning in medical diagnosis, we improve patient can outcomes and usher in a new era of personalized and effective healthcare. The collaboration between medical professionals, data scientists, and researchers will play a crucial role in shaping the future of healthcare and optimizing patient care using machine learning technologies.

Financial support and sponsorship: Nil

Conflict of Interest: None

REFERENCES

- 1. "Computer-aided Detection and Diagnosis/Radiomics/Machine Learning/Deep Learning in Medical Imaging." *Medical Physics* 50, no. S1 (June 2023): 50–53. https://doi.org/10.1002/mp.16025.
- Lin, Yuyan. "ML Classification Methods Comparison for Breast Cancer Diagnosis in Clinical Application Field." *Highlights in Science, Engineering, and Technology* 41 (March 30, 2023): 87–92. https://doi.org/10.54097/hset.v41i.6747.
- FLAOUNAS, ILIAS N., DIMITRIS K. IAKOVIDIS, and DIMITRIS E. MAROULIS. "CASCADING SVMS AS A TOOL FOR MEDICAL DIAGNOSIS USING MULTI-CLASS GENE EXPRESSION DATA." International Journal on Artificial Intelligence Tools 15, no. 03 (June 2006): 335–52.
 - https://doi.org/10.1142/s0218213006002709.
- Paternò, Linda, and Lucrezia Lorenzon. "Soft Robotics in Wearable and Implantable Medical Applications: Translational Challenges and Future Outlooks." *Frontiers in Robotics and AI* 10 (February 8, 2023). https://doi.org/10.3389/frobt.2023.1075634.